DATA SHEET

## N109256CA OIF-CEI 4.0

Measurement and Debug Application

Characterize CEI-56G-VSR/MR/LR Electrical TX Designs using N1000A/86100D DCA-X and N109X DCA-M Oscilloscopes







## **Table of Contents**

Introduction	3
Transform Complexity into Simplicity	
Select Industry-leading Hardware	5
Select the Desired Software Test Suite	5
Configure Your Measurements	6
Choose Your Tests	7
Automated Return Loss Measurements	8
Guided Connection Diagrams for Easy Setup	8
More Features Streamline Development	9
Oscilloscope Compatibility	10
Ordering Information	16
Required Software Options	
Keysight Oscilloscopes	16

#### Introduction

Several industry and standards bodies have adopted pulse amplitude modulation 4-level (PAM4) technology to increase throughput within a given bandwidth compared to Non-Return-to-Zero (NRZ) technology. As an example, an implementation agreement (IA) developed by the Optical Internetworking Forum - Common Electrical Interface (OIF-CEI) defines 56 Gb/s operation in OIF-CEI 4.0 using 26/28 PAM4 signaling (CEI-56G-VSR/MR/LR).

The Keysight N109256CA OIF-CEI 4.0 software is a measurement application for the DCA-X/DCA-M equivalent-time sampling oscilloscopes designed to save you time and money by automating the task of performing PAM4 and NRZ transmitter (TX) test measurements.



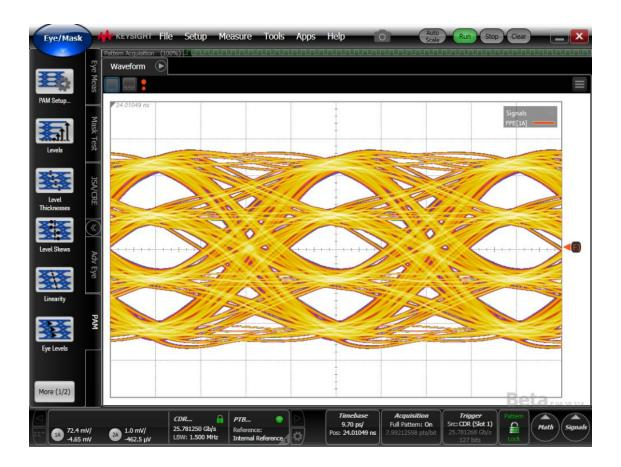
## Keysight N109256CA OIF-CEI 4.0 software

The Keysight
N109256CA OIF-CEI
4.0 software is a
measurement
application for the
DCA-X/DCA-M
equivalent-time
sampling oscilloscopes
designed to save you
time and money by
automating the task of
performing PAM4 and
NRZ transmitter (TX)
test measurements

## Transform Complexity into Simplicity

The N109256CA is an easy-to-use TX test application that:

- Saves time in understanding details of standards
- Reduces the time it takes to characterize your PAM4 and NRZ design from hours to minutes
- Helps debug your device using custom configurations
- Allows you to quickly generate HTML reports that summarize the performance of your device



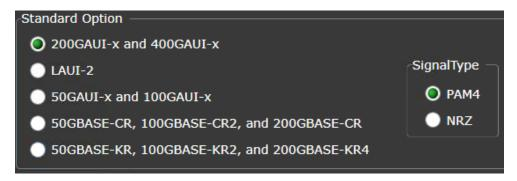
#### Select Industry-leading Hardware

Configure your oscilloscope for single or multi-channel capability. The N109256CA application supports a variety of digital communication analyzer (DCA) oscilloscope configurations, including the N1000A/86100D DCA-X wide-bandwidth oscilloscope platform, and the N109X DCA-M family of oscilloscopes. For return loss, the software controls an N1055A TDR module (or an economy or performance network analyzer) and performs S-parameter measurements. For more hardware configuration details, refer to the Ordering Guide in this document.



#### Select the Desired Software Test Suite

The N109256CA OIF-CEI 4.0 TX test application covers PAM4 and NRZ transmitter measurements outlined in Clauses 56G-VSR/MR/LR of OIF-CEI-04.0 (PAM4) and OIF2014.277.08 (NRZ). The tests are sorted conveniently by clause. Click on the desired test group, and the appropriate tests are offered in Select Tests (factory-installed options shown).



The N109256CA test application covers most TX tests outlined in the tables below. For a comprehensive and up-to-date list of specific tests covered by the application, download the N109256CA application from www.keysight.com, install it on a PC, and run the application in "Demo Mode". No license (or hardware) is required to run the software application in "Demo Mode".

#### OIF-CEI-56G-VSR (OIF2014.277.08 NRZ, OIF-CEI-04.0 PAM4)

OIF-CEI Reference	Description <sup>1,2</sup>
Section 15.3.2	Host to module at TP1a, Table 15-1 (NRZ)
Section 15.3.3	Module to host at TP4, Table 15-4 (NRZ)
Appendix 15.B.1.1	Host to module at TP0a, Table 15.9 (NRZ)
Section 16.3.2	Host to module at TP1a (host output), Table 16-1 (PAM4)
Section 16.3.3	Module to host at TP4 (module output), Table 16-4 (PAM4)
Appendix 16.B.1.1	Host to module at TP0a, Table 16.10 (PAM4)

#### OIF-CEI-56G-MR (OIF-CEI-04.0)

OIF-CEI reference	Description
Section 17.3.1	Table 17-2 and 17-3 (MR-PAM4)

#### OIF-CEI-56G-LR (OIF-CEI-04.0)

OIF-CEI reference	Description
Section 21.3.1	Table 21-2 and 21-3 (LR-PAM4)

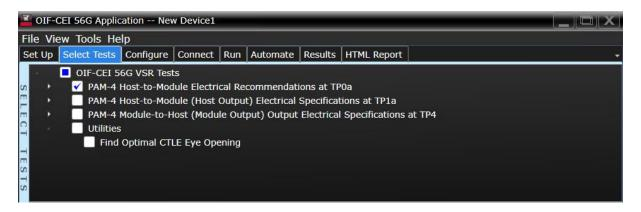
## **Configure Your Measurements**

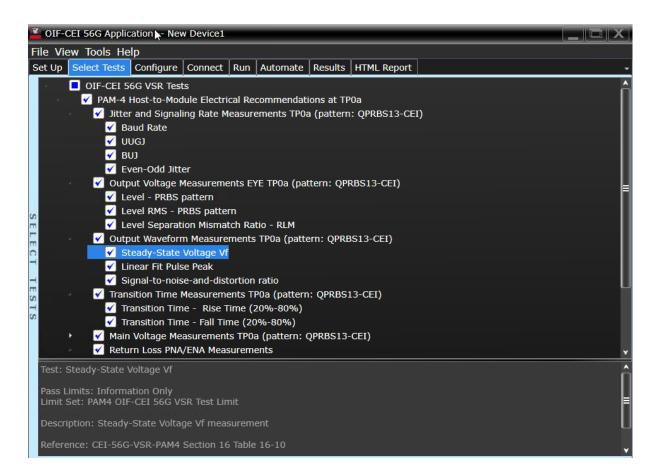
Customize parameters that are specific to your setup, such as signaling rate and CTLE setting. Use default values or enter your own settings including number of waveforms taken, type of pattern, and pattern symbol length. Choose Normal mode to test within limits or choose Debug mode to test to your custom limits and adjust other test parameters.



#### **Choose Your Tests**

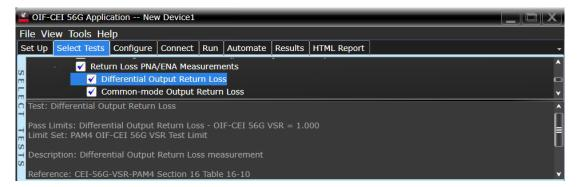
The N109256CA OIF-CEI 4.0 TX test application provides comprehensive coverage of most PAM4 and NRZ tests that are specific to the clause you are testing. You may click on all available tests, a group of tests, or select individual tests to run. The full test name appears in the test list and is also shown in the test results and reports. A description of the test and reference to the Standard is shown for each test.





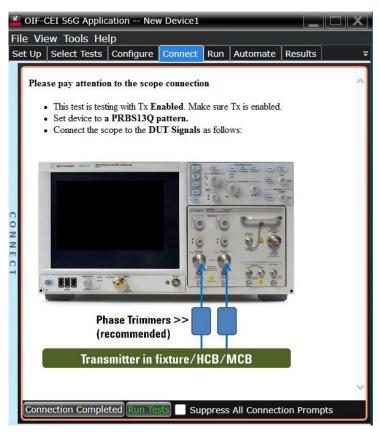
#### **Automated Return Loss Measurements**

When used in conjunction with an N1055A TDR module or vector network analyzer (ENA or PNA), the N109256CA OIF-CEI 4.0 TX test application performs differential and common mode return loss measurements.



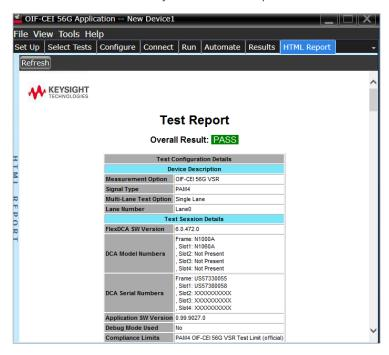
## **Guided Connection Diagrams for Easy Setup**

Simply follow the steps to connect and configure your device under test and click Run Tests. The N109256CA OIF-CEI 4.0 TX test application automatically configures and controls your supported DCA-X or DCA-M oscilloscope.



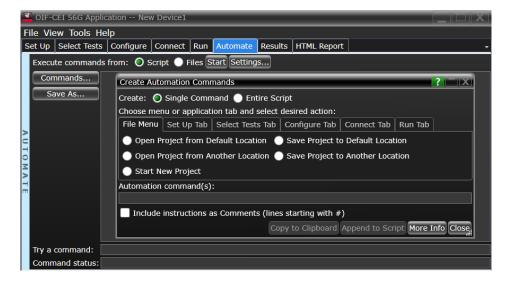
## More Features Streamline Development Generate Reports

Your team members and your customers are interested in the performance of your device. Share a test results report with them that shows the test conditions, summary of pass/fail, summary of all tests, and details for each test. Many include a test-specific screen shot of the measured parameter.



#### Control Your Device or Other Equipment

The Automate tab enables you to enter commands to control external devices or equipment, and to further sequence your tests or to control timing.




#### Configure Your Solution in Three Ways

The hardware and software architecture provide wide flexibility. The N109256CA TX test application may be run as follows:

- N1000A/86100D DCA-X runs the N109256CA application locally and controls remote ENA/PNA via LAN
- 2. PC runs the N109256CA application and controls remote N1000A/86100D DCA-X, ENA/PNA via LAN
- 3. PC runs both the N109256CA and N1010A FlexDCA software applications and controls remote N1000A/86100D DCA-X and ENA/PNA via LAN, or a DCA-M via USB connection.

This lets you use your PC for more processing power and other applications, or you can have all measurement capability consolidated into a compact solution. For return loss measurements, the N109256CA application can control an N1055A TDR or ENA/PNA vector network analyzer to perform measurements automatically.



## Oscilloscope Compatibility

Keysight offers a wide range of electrical and optical test solutions to address current and emerging communications standards. For OIF-CEI-04.0 testing, you may choose a hardware combination that addresses your test needs for today, and into the future:

- 1. N1000A/86100D DCA-X with N1060A/86108B (integrated "One-Box" solution) recommended
- 2. N1000A/86100D DCA-X with DCA module and external clock recovery
- 3. N109X electrical DCA-M with external clock recovery

## Solution 1: Keysight N1000A DCA-X Mainframe + N1060A "MegaModule" (Recommended)

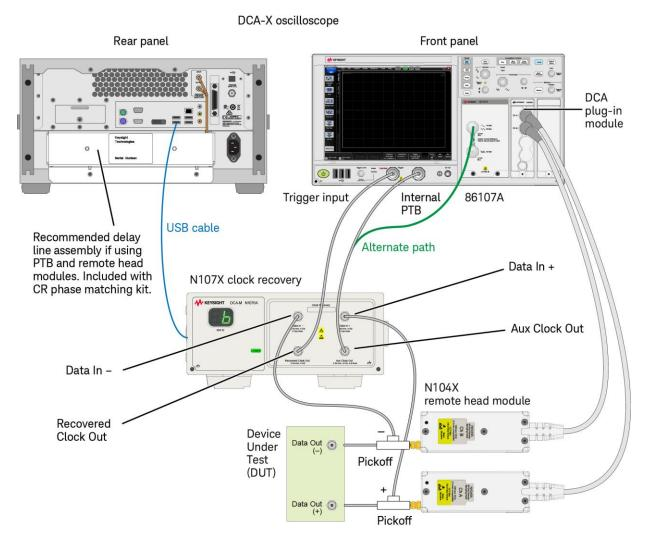
- Highest accuracy
- Easy setup
- Integrated solution



Mainframe Model No.	Mainframe Hardware Options	Mainframe Software Options (Fixed or Transportable Licenses)			
N40001 DOL V/ 201000 DOL V	Required: STR, PLK (N1000A), ETR (86100D)	Required: N1010100A or 200, 201, 9FP/9TP (for PAM4 analysis)			
N1000A DCA-X (or 86100D DCA-X)	Optional: LOJ/PTB (not used with N1060A/86108B)	Optional: SIM (for de-embedding cables)			
Plug-In Module Model No.	Plug-In Module Options	Max # of Modules/Diff Channels			
Plug-In Module Model No.  N1060A (or 86108B)  N109256CA  N1010A  Keysight IO libraries  N1060A 86108B-PT2 or N1027A-PT2	232/050 (N1060A) 232/HBW (86108B)	1/1			
	Software				
N109256CA	TX test automation SW for OIF-CEI-56G-\	TX test automation SW for OIF-CEI-56G-VSR/MR/LR			
N1010A	FlexDCA FW Rev 5.8 or later (included with N1000A/86100D mainframe)				
Keysight IO libraries	Rev 16.3 or later, automatically installed with FlexDCA installation				
	Accessories				
N1060A 86108B-PT2 or N1027A-PT2	N1060A: No accessories are required (all modules include integrated de-skew) 86108B: Phase trimmers (Qty 2), for modules with 2.4 mm connectors (86108B)				
N1060A-DC2, 86108B-DC2, N9399F, or N9399F	DC blocks, 50 GHz (Qty 2)				
N1060A-CA2 or 86108B-CA2	Matched cable set (Qty 1)				
Model No. (Pick TDR or PNA)	Description				
N1055A TDR/TDT	35/50 GHz 2/4 Port TDR/TDT Remote Sampling Head for the N1000A/86100D DCA-X (any option) equipped with one of the following SW licenses: N1010200A, N1010300A or 202.				
Network analyzer (ENA/PNA)	N5224A, N5244A or other 4-port PNA's greater than 32 GHz N1930B PLTS Software				

# Solution 2: Keysight N1000A/86100D DCA-X Mainframe with DCA Module + External Clock Recovery

- Highest flexibility
- Scalable solution
- High fidelity remote heads minimize loss between DUT and oscilloscope



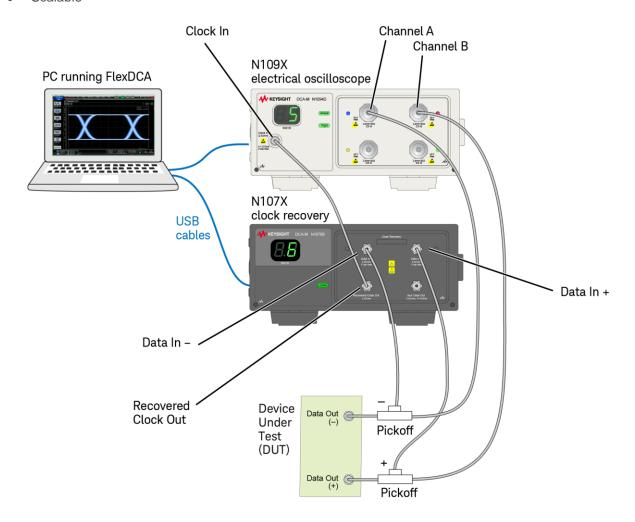
# Equipment Configuration for Solution 2: Keysight N1000A/86100D DCA-X Mainframe with DCA module + External Clock Recovery

	Mainframe Model No	Mainframe Hardware Options	Mainframe Software Options (Fixed or Transportable Licenses)	
	N1000A DCA-X (or 86100D DCA-X)	Required: PLK/LOJ/PTB (N1000A), ETR/PTB (86100D)	Required: N1010100A or 200, 201, 9FP/9TP (for PAM4 analysis)	
	DCA-X)		Optional: SIM (for de-embedding cables)	
	Plug-In Module Model No (Pick ONE)	Plug-In Module Options	Max # of Modules/Diff Channels	
	86117A	Any	2/2	
	86118A	H01	2/2	
	N1045A/B	Any	4/8	
	N1055A	Any	4/8	
~	N1046A	12F, 14F, 72F, 74F, 82F, 84F (any 2 or 4 channel config)	4/8	
TX test using digital communications analyzer (DCA)	Clock Recovery Model No (Pick ONE)	Clock Recovery Options (Pick ONE)		
alyze	N4877A	232		
s an	N1076A	232		
tions	N1076B	232/264		
nica	N1077A	232		
lmm.	N1078A	232/264		
tal co		Software		
digi	N109256CA	TX test automation SW for OIF-CEI-56G-VSR/MR/LR		
ısing	N1010A	FlexDCA FW Rev 5.8 or later (included with N1000A/86100D mainframe)		
est u	Keysight IO libraries	Rev 16.3 or later, automatically installed with FlexDCA installa	ition	
X		Accessories*		
	N1027A-76B (rec.)	Clock Recovery Phase Matching Kit for use with N104XA rem	ote head and N4877A/N107X CR	
	N1027A-76A	Clock Recovery Phase Matching Kit for use with N104XA remote head and N4877A/N107X CR		
	N1027A-MC1	Clock Recovery Phase Matching Kit for use with N104XA remote head and N4877A CR		
Loss ments	N1027A-2P2	Pick-Off Tees (Qty 2), for remote head modules with 1.85 mm/2.4 mm connectors (N1045A/B, N1046A, N1055A), (included in N1027A-76A/76B Kit)		
	N1027A-PT2	Phase trimmers, 50 GHz (Qty 2), for 861XX DCA modules with 2.4 mm connectors (86117A)		
	N9399F or N9399F	DC block, 50 GHz (Qty 2)		
	Mode (TDR or PNA)	Description		
Return Loss Measurements	N1055A TDR/TDT	35/50 GHz 2/4 Port TDR/TDT Remote Sampling Head for the equipped with one of the following SW licenses: N1010200A,		
2	Network analyzer (ENA/PNA)	4-port ENA/PNA's greater than 19 GHz (e.g. N5230C 140/145	i, N5224A, N5244A) N1930B PLTS software	

For more information on clock-to-data delay matching, refer to the Keysight N1076A/B, N1077A, and N1078A Clock Recovery DCA-M User Guide.

## Solution 3: Keysight N109X Electrical DCA-M + External Clock Recovery

- Flexible configuration
- Lowest cost
- Scalable



## Equipment Configuration for Solution 3: Keysight N109X Electrical DCA-M + External Clock Recovery

Software Model No. (For User-Supplied PC)	Software Options (Install On PC, Or Purchase Fixed SW Licenses for the DCA-M)  Required: N1010100A or 200, 201, 9FP/9TP (for PAM4 analysis)  Optional: SIM (for de-embedding cables)				
N1010A FlexDCA					
Dca-M Model No. (Pick One)	Dca-M Options	# Of Diff Channels			
N1092C	Required: LOJ, PLK	1			
	Optional: FS1	- 1			
N1092E	Required: LOJ, PLK	4			
	Optional: FS1				
N1094A	Required: LOJ, PLK, 030 or 050	1			
	Optional: FS1				
N1094B	Required: LOJ, PLK, 030 or 050				
	Optional: FS1	Z			
N1094B  Clock Recovery Model No. (Pick ONE)  N4877A  N1076A  N1076B  N1077A  N1078A  N10926CA  N1010A	Clock Recovery Options (Pick ONE)				
N4877A	232				
N1076A	232				
N1076B	232/264				
N1077A	232				
N1078A	232/264				
?	Software				
N10926CA	TX Test automation SW for OIF-CEI-56G-VSR/MR/LR				
N1010A	FlexDCA FW Rev 5.8 or later (included with N1000A/86100D mainframe)				
Keysight IO libraries	Rev 16.3 or later, automatically installed with FlexDCA installation				
Accessories 1, 2					
N1027A-2P2	Pick-Off Tees (Qty 2), for remote head modules with 1.85 mm/2.4 mm connectors (N1045A/B, N1046A, N1055A), (included in N1027A-76A/76B Kit)				
N9399F, N9399F	DC block, 50 GHz (Qty 2)				
Model No. (Pick TDR or PNA	Description				
N9399F, N9399F  Model No. (Pick TDR or PNA  N1055A TDR/TDT	35/50 GHz 2/4 Port TDR/TDT Remote Sampling Head for the N1000A/86100D DCA-X equipped with one of the following SW licenses:N1010200A,N1010300A or 202				
Network analyzer (ENA/PNA)	4-port ENA/PNA's greater than 19 GHz (e.g. N5230C 140/145, N5224A, N5244A) N1930B PLTS software				

## **Ordering Information**

The N109256CA OIF-CEI 4.0 TX test application is available as a standalone license that is assigned by the user to a single DCA oscilloscope or PC (-1FP), or it may be ordered as a transportable license (-1TP) that can be moved by the user from one oscilloscope, or PC, to another.

If a user has previously purchased an N1085A-4TP PAM4 "Pre-Compliance" SW Application, users may purchase the N109256UA upgrade option. In this case, both N1085A-4TP and N109256UA-1TP licenses must reside on the same instrument or PC..

SW Model No.	Description	Fixed License	Transportable License
N109256CA	Electrical TX Test Automation SW for OIF-CEI-4-0	N109256CA-1FP	N109256CA-1TP
N109256UA (requires N1085A-1TP)	Electrical TX Test Automation SW for OIF-CEI-4.0 N1085A Upgrade	N/A	N109256UA-1TP

#### **Required Software Options**

The N109256CA software requires that N1010100A, or 86100D/N1010A-200/201/9FP (Jitter Analysis/Advanced Waveform Analysis/PAM4 Analysis), also be licensed on the platform.

N1010100A SW license also allows users to perform optional features such as de-embedding of cables/fixtures. Alternatively, users may also install 86100D/N1010A-SIM InfiniiSim Waveform Transformation Toolset licenses to enable de-embedding on an DCA-X/DCA-M platform. See Oscilloscope compatibility section for more details.

### **Keysight Oscilloscopes**

Multiple form factors from 20 MHz to > 110 GHz | Industry leading specs | Powerful application



## Learn more at: www.keysight.com

For more information on Keysight Technologies' products, applications or services, please contact your local Keysight office. The complete list is available at: www.keysight.com/find/contactus

